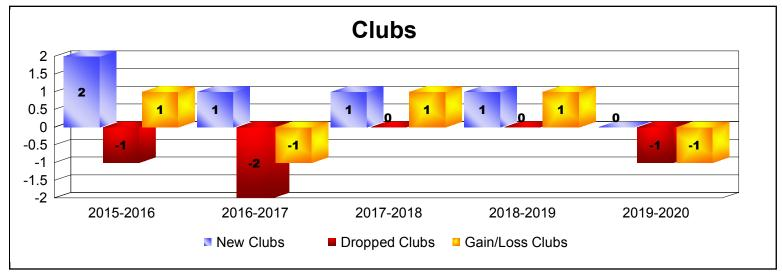
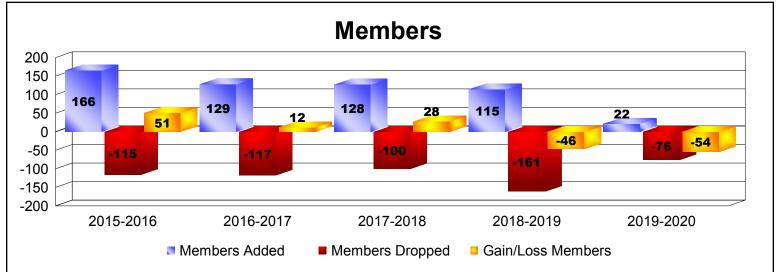
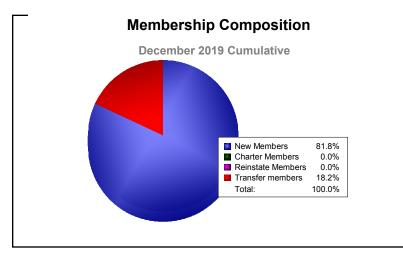
District 118 E

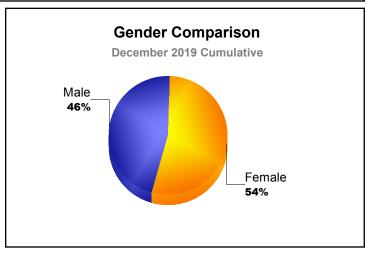
As of December 2019 Cumulative

Year	New Clubs	Dropped Clubs	Gain/ Loss Clubs	New Members	Charter Members	Reinstate Members	Transfer Members	Total Member Added	Total Members Dropped	Gain/ Loss Members
2015-2016	2	-1	1	99	56	8	3	166	-115	51
2016-2017	1	-2	-1	91	31	0	7	129	-117	12
2017-2018	1	0	1	92	31	0	5	128	-100	28
2018-2019	1	0	1	79	28	3	5	115	-161	-46
2019-2020	0	-1	-1	18	0	0	4	22	-76	-54
Average	1	-1	0	76	29	2	5	112	-114	-2









MBR0065 Page 1 of 1 1/6/2020 4:36:05AM